ICe.

ICE Low Sulphur Gasoil Futures excludes Russian origin gasoil

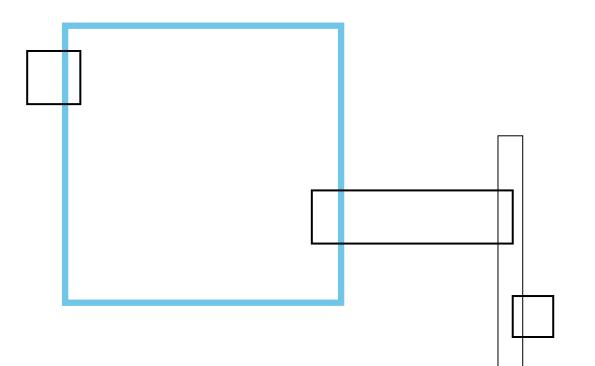
Mike Wittner


Global Head of Oil Market Research, ICE 26 January 2023



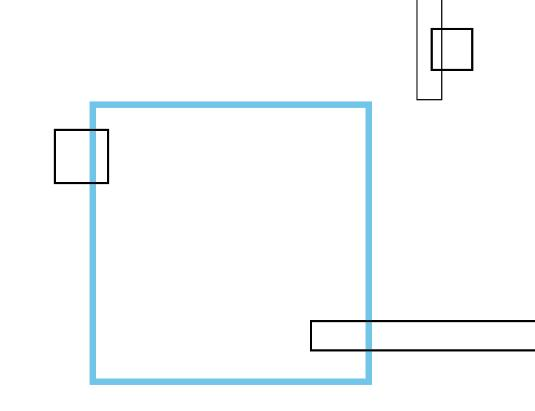
ICE Low Sulphur Gasoil Futures update: ahead of the Feb. 5, 2022 EU embargo on Russian refined products

- Gasoil market overview
- Steps that ICE has taken to exclude Russian origin gasoil from delivery via the ICE Low Sulphur Gasoil contract
- The gasoil market outlook following the EU embargo



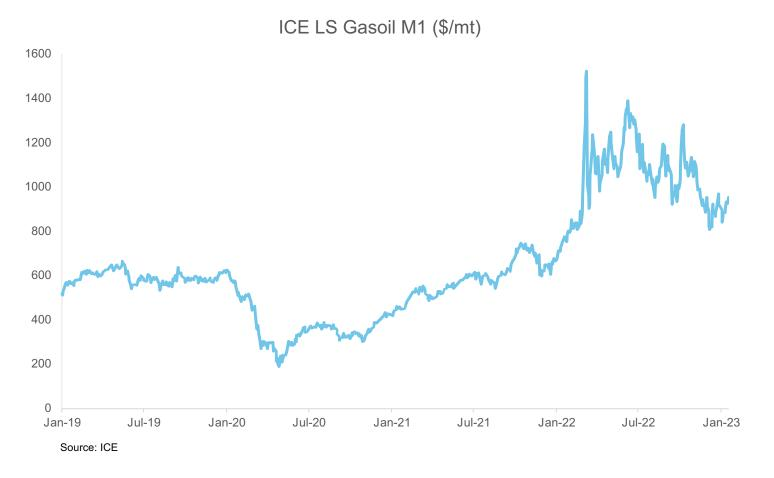


ICE Low Sulphur Gasoil Futures: prices and activity





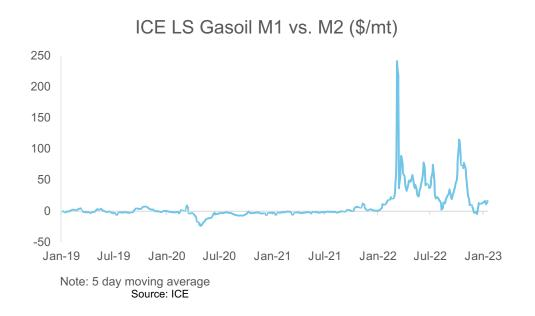
ICE Low Sulphur Gasoil Futures – Outright Prices



The last few years have been eventful

 COVID in 2020; demand recovery, tight refining capacity and very low gasoil/diesel stocks in 2021; Russia vs. Ukraine war in 2022

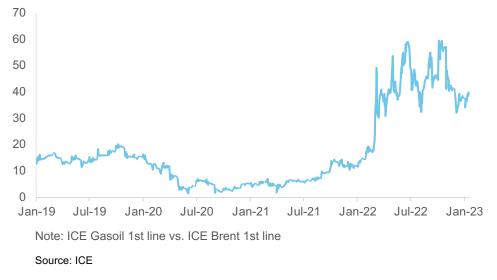
ICE Low Sulphur Gasoil Futures – Timespreads and Cracks



Timespreads:

- 2021 avg: -\$0.20/mt (contango).
 Contango Jan-Sept, backwardation Oct-Dec.
- 2022 avg: +\$38.44/mt (backwardation)

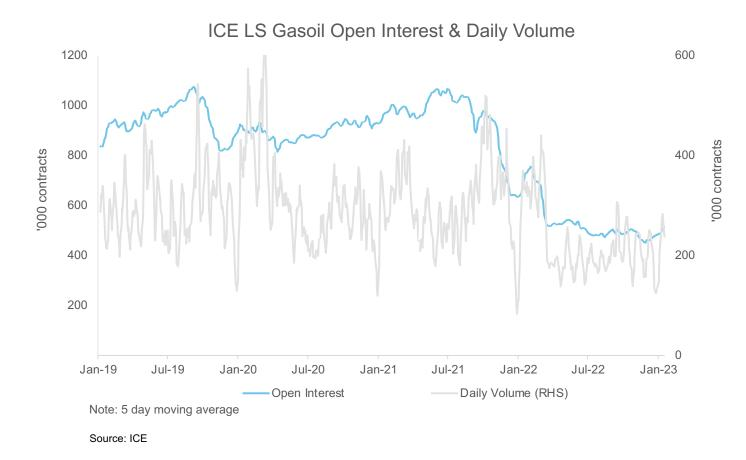
ICE LS Gasoil Crack vs. ICE Brent (\$/bbl)



Cracks:

- 2021 avg: \$7.78
- 2022 avg: \$39.50

ICE Low Sulphur Gasoil Futures – Open Interest and Daily Volume

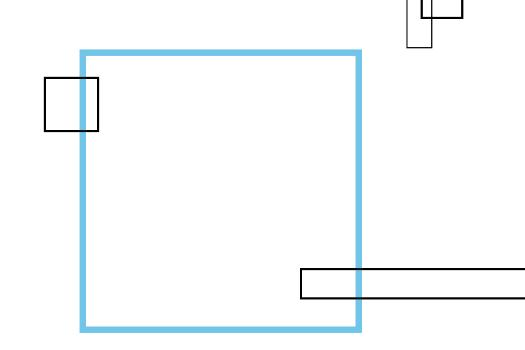


Activity levels stabilized in the second half of 2022

Open interest:	2022 avg:	536k lots
ADV:	2022 avg:	224k lots

6

Excluding Russian origin gasoil from the ICE Low Sulphur Gasoil contract





Excluding Russian origin gasoil from ICE Low Sulphur Gasoil contract

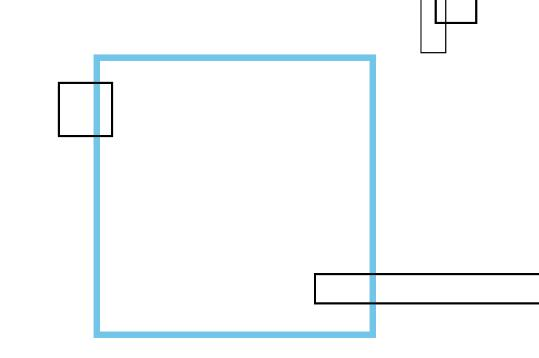
- Following a market consultation and feedback period, ICE announced in August 2022 that Russian origin gasoil would be excluded from delivery against the Low Sulphur Gasoil Futures contract.
- Took effect with the January 2023 contract, which expired on Jan. 12, 2023. Delivery period Jan. 16-31, 2023.
- Potential sellers of gasoil (such as refiners and physical traders) that want to be able to make a delivery against the contract need to prove to ICE and their clearing members that stocks/inventories held in specific tanks do not contain any Russian origin gasoil
 - At ICE approved delivery locations in ARA region
 - Potential seller could own, rent, or otherwise control tanks
 - Only for tanks that the potential seller may wish to use to make delivery
- Detailed submission process and methodology
 - Need to account for opening stocks, movements in and out of tanks, and closing stocks ("mass balances" FIFO approach, including density)
 - Supporting evidence and written assurances
 - Completed submission due at least 5 calendar weekdays before expiry of contract month

Excluding Russian origin gasoil from the ICE Low Sulphur Gasoil contract

- Trading and expiry of the January 2023 contract the first to exclude Russian origin gasoil is considered by ICE to have been a success
- There were successful submissions that gave participants the ability to make deliveries against the contract (potential sellers)
- These included major European oil companies and large physical trading houses
- For January 2023, deliveries will be 698 lots or 69,800 mt
- Many market participants, both buyers and sellers, have expressed confidence and comfort with the contract amendments and submission procedures
- The exclusion of Russian origin gasoil is an important step that lays the groundwork for future trading activity in a sanctions environment

Further questions: Notifications-IFEU-GasoilEnquiries@ice.com

Gasoil / Diesel market: current fundamentals and looking ahead





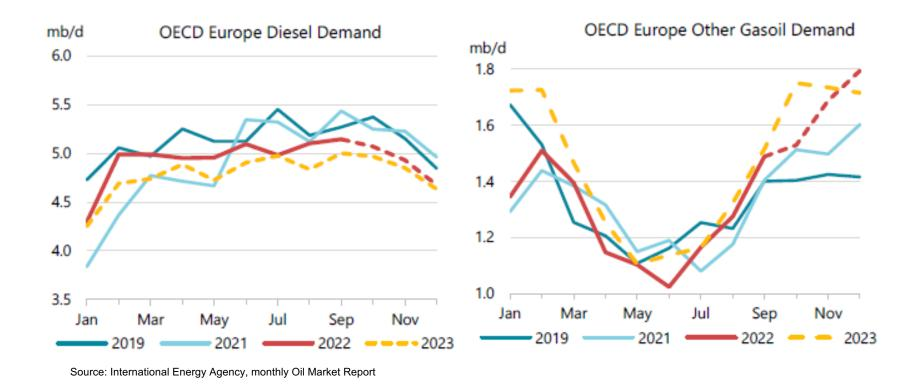
Russian Oil Exports

	2021 avg	Jan-22	Feb-22	Mar-22	Apr-22	May-22	Jun-22	Jul-22	Aug-22	Sep-22	Oct-22	Nov-22	Dec-22	2022 av
EU crude oli	2.1	2.4	2.5	2.1	2.1	2.2	1.9	1.7	1.9	1.6	1.5	1.1	0.9	1.8
EU products	1.2	1.4	1.6	1.3	1.4	1.3	1.2	1.1	1.0	1.0	1.0	1.2	1.2	1.2
UK+US	0.7	0.6	0.9	0.2	0.1	0.1	0.0	0.0	0.0	0.0	0.0	0.0	0.0	0.2
Türkiye	0.2	0.2	0.2	0.4	0.4	0.3	0.4	0.4	0.6	0.6	0.6	0.5	0.4	0.4
China	1.6	1.8	1.6	1.8	1.8	2.0	2.2	1.8	2.0	2.0	2.0	2.0	1.9	1.9
India	0.1	0.1	0.1	0.5	1.0	1.0	0.8	1.2	1.0	1.1	1.2	1.5	1.6	0.9
OECD Asia	0.5	0.5	0.4	0.4	0.3	0.1	0.0	0.1	0.1	0.0	0.1	0.1	0.1	0.2
Other/unknow n	1.1	1.0	0.9	0.8	1.1	0.9	1.1	1.3	1.2	1.4	1.6	1.6	1.7	1.2
Total exports	7.5	8.0	8.2	7.6	8.2	7.8	7.6	7.4	7.8	7.7	8.0	8.0	7.8	7.8
Memo														
Pipeline to EU	0.7	0.8	0.8	0.8	0.9	0.8	0.8	0.8	0.8	0.8	0.7	0.6	0.7	0.8
Pipeline to China	0.8	0.8	0.8	0.8	0.8	0.8	0.8	0.8	0.8	0.8	0.8	0.8	0.8	0.8
Crude Oll	4.7	5.0	4.9	5.1	5.6	5.4	5.1	4.9	5.1	4.9	5.1	5.0	4.7	5.1
Oll Products	2.8	3.0	3.2	2.5	2.6	2.4	2.5	2.5	2.7	2.8	2.9	3.0	3.1	2.8
Estimated export revenues, \$bn	14.7	20.3	20.5	21.5	18.4	19.9	21.0	18.8	17.8	15.0	16.7	15.0	12.6	18.2

Source: International Energy Agency, monthly Oil Market Report

- Europe imported 1.2 Mb/d of Russian refined products last year, of which around 0.5 Mb/d was diesel
- Russia accounted for just under half of EU diesel imports last year, or 10% of EU consumption

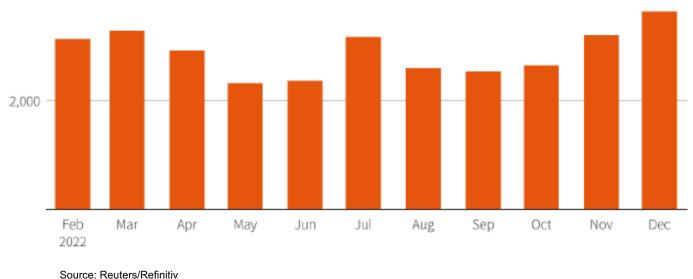
OECD Europe Gasoil / Diesel Demand



European demand has been weak, due to the economic slowdown and warmer than normal weather

- Lower natural gas prices have reduced fuel switching into oil
- Strong seasonality, especially for "other gasoil" heating oil
- Downward revisions

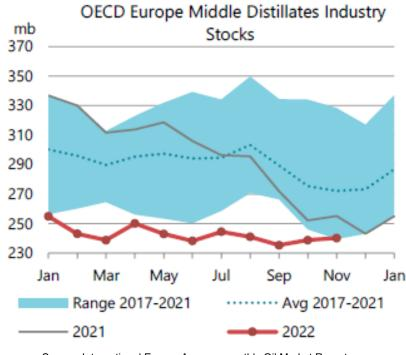
European Diesel Imports from Russia



European Diesel Imports from Russia ('000 tons)

- Imports ramping up ahead of Feb. 5 embargo
- Discounts for Russian origin product vs. non-Russian product also a factor

OECD Europe Gasoil / Diesel Inventories



Source: International Energy Agency, monthly Oil Market Report

- Although inventories remain low, they have been gradually building in recent months, against normal seasonal trends
- Discounts for Russian origin product have been more than offsetting backwardation, which usually discourages building stocks

Gasoil / Diesel markets: current situation

- Europe imported 1.2 Mb/d of Russian refined products last year, of which around 0.5 Mb/d was diesel
- Demand has been weak, due to the economic slowdown and warmer than normal weather
- Imports from Russia have been high, ahead of the Feb. 5 embargo
- Although inventories remain low, they have been gradually building in recent months, against normal seasonal trends
- The EU embargo on Russian refined products is, without question, a major event for the markets. Refined product
 markets are more complex than the crude markets. Gasoil / diesel represents around one-third of global product demand.
- However, as a result of weak demand, high imports, and building stocks, the product markets are relatively more relaxed about European gasoil/diesel fundamentals than two months ago.
- Europe may get through winter heating season, but challenges remain ahead.

Gasoil / Diesel markets: looking ahead

- Gasoil/diesel fundamentals could tighten in the second half of this year, as global oil markets start to draw stocks
- Where will replacement volumes for 0.5 Mb/d of Russian diesel into Europe come from?
- Higher exports from the Middle East and China

Middle East:

• New refineries include Kuwait's Al-Zour (615 kb/d) and Saudi Arabia's Jazan (400 kb/d)

China:

- Spare capacity leaves room for refinery crude runs and product exports to increase (higher product export quotas)
- Chinese refinery crude runs were down over 600 kb/d in 2022; expected to increase by 700 kb/d in 2023
- New refineries at Zhoushan, Jieyang, and Lianyungang
- Trade flows need to adjust. In addition to direct replacement flows from the Middle East and China, there will be indirect adjustments.
 - Middle Eastern refiners: as they increase exports to Europe, could reduce exports to Asia
 - Chinese refiners: could increase exports to Asia, as well as directly to Europe
 - Indian refiners: could reduce exports to Asia, and increase exports to Europe
- European prices will have to be high enough to pull in flows from other regions

Gasoil / Diesel markets: looking ahead

- Freight market impact
 - "Clean" tanker fleet is smaller than "dirty" tanker fleet, and therefore less flexible
 - Russian refined products will have to be shipped over greater distances, as Russian refiners seek new markets
 - Shipping transport times: Russian Baltic to Europe 4-6 days. Middle East Gulf to Europe 20-25 days.
 - On Jan. 16, ICE launched a new Baltic Exchange freight futures contract for Middle East to UK Aframax clean tanker voyages (TC 20). The contract traded on the first day and has been trading actively, with multiple participants.
- Russian refiners will need to cut prices to offset higher freight rates and Russian domestic refining margins will suffer
- Russian refinery crude runs are expected to be cut. Run cuts could be on the order of +/- 750 kb/d
- Adds tightness to global product markets

Summary & conclusions

Summary and conclusions

Changes to the ICE Low Sulphur Gasoil contract

- ICE has excluded Russian origin gasoil from delivery via the ICE Low Sulphur Gasoil contract
- Took effect with the January 2023 contract, which expired on Jan. 12, 2023. Delivery period Jan. 16-31, 2023
- Successful submissions gave participants the ability to make deliveries against the contract
- These participants included major European oil companies and large physical trading houses
- Confidence and comfort with the contract amendments and submission procedures is expected to continue to grow
- The exclusion of Russian origin gasoil is an important step that lays the groundwork for future trading activity in a sanctions environment

Gasoil / diesel market outlook

- The Feb. 5 EU embargo on Russian refined products is a major event for the markets
- As a result of weak European demand, high imports from Russia, and building stocks in Europe, the product markets are relatively more relaxed about near-term European gasoil/diesel fundamentals than two months ago
- However, even if Europe gets through the winter OK, gasoil/diesel fundamentals could tighten in the second half of this year
- Where will replacement volumes for 0.5 Mb/d of Russian diesel into Europe come from? The Middle East and China-
- Trade flows will need to adjust. Freight market impact will be key (longer transport times and higher freight rates)
- Russian domestic refining margins expected to suffer, and Russian refinery crude runs expected to be cut

Contacts and resources

For more information on ICE Low Sulphur Gasoil

Mike Wittner

Global Head of Oil Market Research

+1 646 733 5007 mike.wittner@ice.com

Elena Khatsava

Senior Director, European Refined Products & Freight

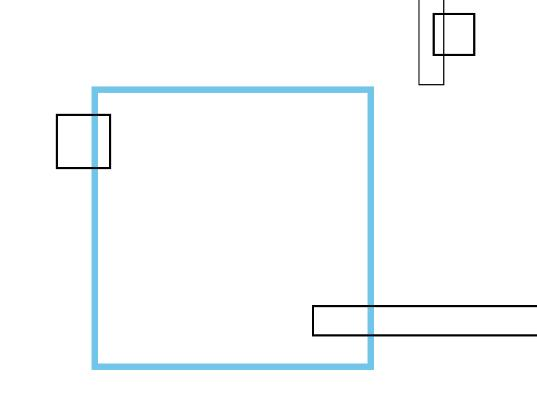
+44 20 7012 8774 elena.khatsava@ice.com +1 646 733 5014 jeff.barbuto@ice.com

Jeff Barbuto

Global Head of Oil

Further questions on physical deliveries

Notifications-IFEU-GasoilEnquiries@ice.com





Thank You

Limitations

This presentation contains information that is confidential and proprietary property and/or trade secret of Intercontinental Exchange, Inc. and/or its affiliates, is not to be published, reproduced, copied, disclosed or used without the express written consent of Intercontinental Exchange, Inc. and/or its affiliates.

This presentation is provided for informational purposes only. The information contained herein is subject to change and does not constitute any form of warranty, representation, or undertaking. Nothing herein should in any way be deemed to alter the legal rights and obligations contained in agreements between Intercontinental Exchange, Inc. and/or any of its affiliates and their respective clients relating to any of the products or services described herein. Nothing herein is intended to constitute legal, tax, accounting, investment or other professional advice.

Intercontinental Exchange, Inc., its affiliates, and their third party suppliers makes no warranties whatsoever, either express or implied, as to merchantability, fitness for a particular purpose, or any other matter. Without limiting the foregoing, Intercontinental Exchange, Inc., its affiliates and their third party suppliers makes no representation or warranty that any data or information (including but not limited to evaluations) supplied to or by it are complete or free from errors, omissions, or defects. In no event shall Intercontinental Exchange, Inc., its affiliates and their third party suppliers be liable to any party for any direct, indirect, incidental, exemplary, compensatory, punitive, special or consequential damages, costs, expenses, legal fees, or losses (including, without limitation, lost income or lost profits and opportunity costs) in connection with any use of the content in this presentation even if advised of the possibility of such damages.

Securities products and services are offered through ICE Bonds Securities Corporation member FINRA, MSRB, NFA and SIPC or TMC Bonds, L.L.C member FINRA, MSRB and SIPC. The information found herein, has been prepared solely for informational purposes and should not be considered investment advice, is neither an offer to sell nor a solicitation of an offer to buy any financial product(s), is intended for institutional investors only and is not intended for retail customer use. Credit Default Swaps (CDS) products and services offered through Creditex LLC.

The various businesses of Intercontinental Exchange, Inc. provide a wide range of products and services to a diverse group of clients and, as such, Intercontinental Exchange, Inc. faces potential conflicts of interest in the ordinary course of its business. Intercontinental Exchange, Inc. may be acting in a number of capacities in connection with Investable Products or other transactions entered into in relation to ICE Data Indices, LLC. Intercontinental Exchange, Inc., acting in such capacities in connection with such transactions, shall have only the duties and responsibilities expressly agreed to by it in its relevant capacity and shall not, by virtue of its acting in any other capacity, be deemed to have other duties or be deemed to hold a standard of care other than as expressly provided with respect to each such capacity. ICE Data Indices, LLC has related to securities and procedures designed to identify and address conflicts of interest. Fixed income evaluations, continuous evaluated pricing, end-of-day evaluations, evaluated curves, and Fair Value Information Services related to securities and any other rinvestment advisory services with the US Securities and Exchange Commission. Additional information about ICE Data Pricing & Reference Data, LLC is a vailable on the SEC's website at www.adviserinfo.sec.gov. A copy of ICE Data Pricing & Reference Data, LLC's Form ADV is available upon request.

ICE Data Services refers to a group of products and services offered by certain Intercontinental Exchange, Inc. (NYSE:ICE) companies and is the marketing name used for ICE Data Services, Inc. and its subsidiaries globally, including ICE Data Indices, LLC, ICE Data Pricing & Reference Data, LLC, ICE Data Services Europe Limited and ICE Data Services Australia Pty Ltd. ICE Data Services is also the marketing name used for ICE Data Derivatives, Inc., ICE Data Analytics, LLC certain other data products and services offered by other affiliates of Intercontinental Exchange, Inc. (NYSE:ICE).

Trademarks of Intercontinental Exchange, Inc. and/or its affiliates include Intercontinental Exchange, ICE, ICE block design, NYSE, ICE Data Services, ICE Data and New York Stock Exchange. Information regarding additional trademarks and intellectual property rights of Intercontinental Exchange, Inc. and/or its affiliates is located at www.intercontinentalexchange.com/terms-of-use. BofA® is a registered trademark of Bank of America Corporation licensed by Bank of America Corporation and its affiliates ("BofA") and may not be used without BofA's prior written approval. Other products, services, or company names mentioned herein are the property of, and may be the service mark of trademark of, their respective owners.

© 2023 Intercontinental Exchange, Inc.

About Intercontinental Exchange

Intercontinental Exchange (NYSE:ICE) is a Fortune 500 company that operates a leading network of <u>global</u> <u>futures</u>, equity and equity options exchanges, as well as <u>mortgage technology</u>, and <u>global clearing</u> and <u>data</u> <u>services</u> across financial and commodity markets. The <u>New York Stock Exchange</u> is the world leader in capital raising, listings and equities trading.

Trademarks of ICE and/or its affiliates include Intercontinental Exchange, ICE, ICE block design, NYSE and New York Stock Exchange. Information regarding additional trademarks and intellectual property rights of Intercontinental Exchange, Inc. and/or its affiliates is located at <u>http://www.intercontinentalexchange.com/terms-of-use</u>.

Key Information Documents for certain products covered by the EU Packaged Retail and Insurance-based Investment Products Regulation can be accessed on the relevant exchange website under the heading "Key Information Documents (KIDS)".